An Introduction to Designing a Conference Poster

Dr Hannah McGivern

Outreach Librarian



Objectives of a Poster Presentation...

...to inform

...to display information clearly and concisely

...to be engaging and eye-catching

...to enable you to network

Audience

- Who is your audience going to be?
 - Conference peers in your specialist field
 - Non-specialist audience



Layout

- Templates / Guidelines
 - Size of the poster (A0, A1, A2)
 - Portrait vs landscape
 - Font style and size
 - Colour palette
 - Word count
 - File type

Layout – Examples of Guidelines

Anaesthesia & Critical Care

https://www.accconference.co.uk/poster-guidelines

Royal College of Paediatrics & Child Health

https://www.rcpch.ac.uk/news-events/rcpch-conference/physical-poster-guidance

International Conference on Global Healthcare

https://globalhealthcare.pulsusconference.com/best-poster-presentation

Layout - Text





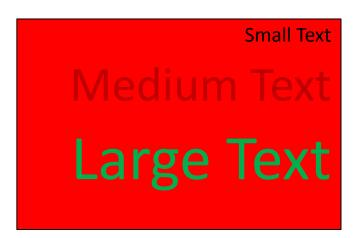
- Clear font
 - Contrast font with background (black font vs white background, white font vs dark background e.g., dark blue)
 - Do not use font smaller than 24pt
 - Do not use too much text
- Increased spacing

Small Text

Medium Text

Large Text


Small Text
Medium Text
Large Text

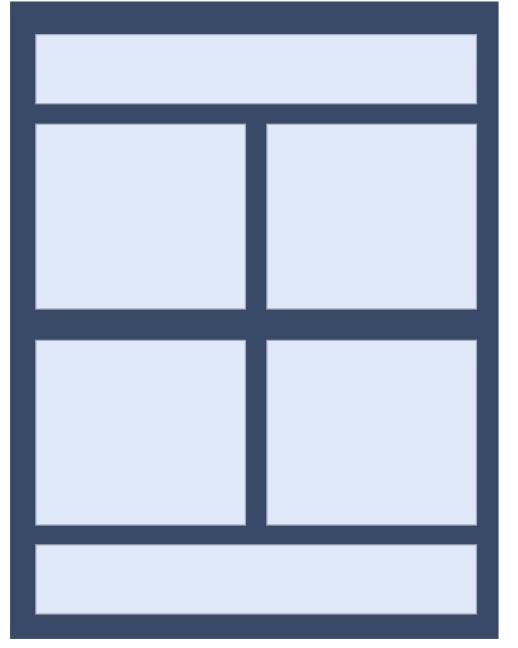


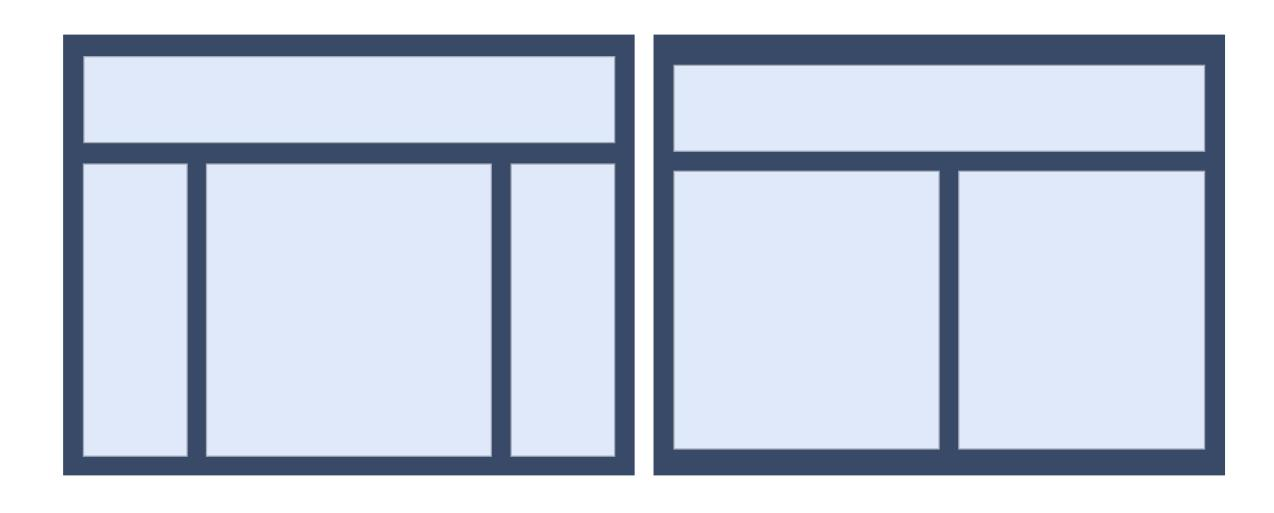
Small Text
Medium Text
Large Text

Borders

Do not be afraid of some empty spaces!







...consistency and simplicity

Layout - Content

- Flow/sequence
- Break subject into key components
 - Clear title with authors and affiliations at the top
 - Introduction
 - Methods
 - Results
 - Conclusions / Future Work
- Expand abbreviations/acronyms first

Title

- Poster title vs peer-reviewed journal article title
- Short, informative and impactful
 - Engaging the audience

Names & Affiliations

- Similar to journal articles
- Lead author
 - Lead author e-mail address for delegates to contact
- Co-authors
 - Supervisors, collaborators, peers who have contributed significantly to the work carried out
- Affiliations
 - List affiliations below the authors
 - Use superscript numbers to assign an affiliation to an author (some authors may have multiple affiliations)

Names & Affiliations - Example

How to deliver an effective poster presentation

Hannah McGivern*^{1, 2, 3}, John Smith² & Jane Doe³

- *hannah.mcgivern@bodleian.ox.ac.uk
- ¹ Bodleian Health Care Libraries, University of Oxford, Oxford, OX3 9DU, United Kingdom
- ² University of Exeter, Exeter, EX4 4PY, United Kingdom
- ³ Bournemouth University, Bournemouth, BH12 5BB, United Kingdom

Content/headings

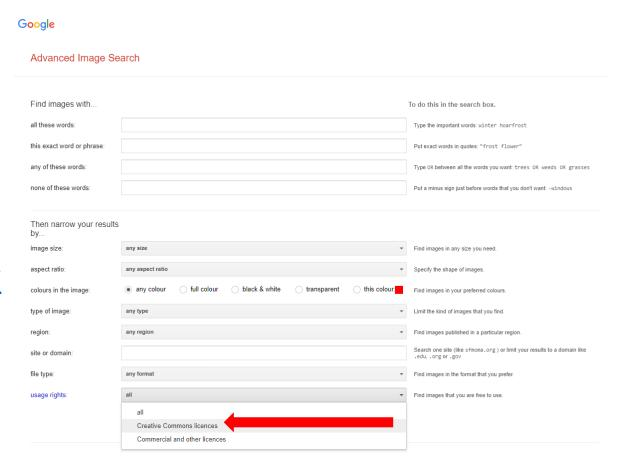
- Introduction
 - Summarise what your research is about in a few sentences
 - Why you are doing it?
- Methods
 - What did you do?
 - What techniques did you use?
- Results
- Conclusions
 - Impact
 - Future work

Images

- Diagrams
 - Introduction (context)
 - Methods
- Graphs and charts
 - Results
- QR codes make your poster interactive
- Check quality of images (high resolution) may have to convert to a different type of file e.g., .jpeg, .png, .tif.

Images

- Ensure you abide by copyright laws of images that are not your own
 - Google Images Advanced Search
 - Creative Commons Licence
- Copyright guide for finding and sharing content online
- Copyright exceptions and fair dealing
- Finding Creative Commons media online
- <u>LibGuide Images for Medical</u>
 <u>Sciences</u>



copyright@bodleian.ox.ac.uk

References

- Limited number of key references
- Smaller text
- Check guidelines from conference for referencing style
- [number] in-text citations (usually) to connect to the references and make the flow of the poster easier to read

Acknowledgements

Funding

- Quote grant reference numbers
- May need to allow time for someone from the funders to proof-read your poster prior to the conference

Collaborations

- Other academic institutions, industry, charities etc.,
- Logos aligned along the bottom edge of the poster

Printing

- Allow plenty of time for your poster to be printed
- Oxford Medical Illustration
 - Website: http://www.oxfordmi.nhs.uk/
 - E-mail: <u>medical.illustration@ouh.nhs.uk</u>
- University of Oxford Print Studio
 - https://estates.admin.ox.ac.uk/print-studio
- Print A4 copies of your poster and/or business cards for delegates to take away with them
 - Display your A4 prints in a plastic wallet pinned to the same board as your poster

Presenting

- Speaking with delegates during poster sessions
 - Assigned times for delegates to be beside their poster to present to judges and others at the conference
 - Good practice to be by your poster at other times during the conference just in case anyone would like to speak with you
 - Developing presentation and public speaking skills
 - Networking



Resources

- OUH Trust Resources e.g., templates, logos, presentations, guidance on corporate identity
- OUH PowerPoint Slide Template
- University of Oxford Visual Identity <u>website</u> and <u>guidelines</u>
- Top Tips for Poster Design NHS Trust, NYU Libraries & Colin Purrington Blog
- Symposium poster <u>examples</u>
- Better Posters Blog



Any questions?

• HCL-enquiries@bodleian.ox.ac.uk



References

- https://journals.sagepub.com/doi/10.1177/1750458921996254
- https://www.socialsciencespace.com/2018/05/4-steps-to-designing-an-award-winning-poster/
- https://www.dbth.nhs.uk/services/library-services/supporting-research/making-research-poster/
- https://www.tableau.com/en-gb/blog/examining-data-viz-rules-dont-use-red-green-together#:":text=For%20example%2C%20blue%2Forange%20is,blue%20to%20someone%20with%20CVD
- https://www.ctl.ox.ac.uk/symposium-posters
- https://betterposters.blogspot.com/
- https://guides.nyu.edu/posters
- https://colinpurrington.com/tips/poster-design/
- https://www.dbth.nhs.uk/services/library-services/supporting-research/making-research-poster/



